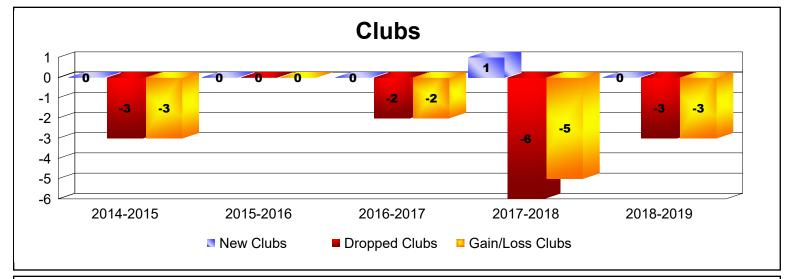
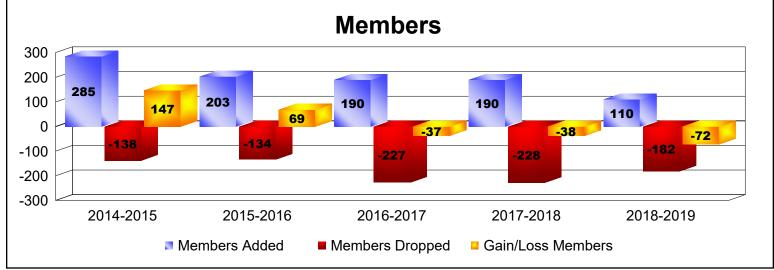
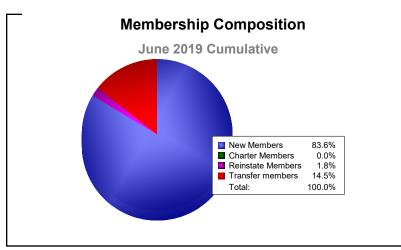
District 332 C

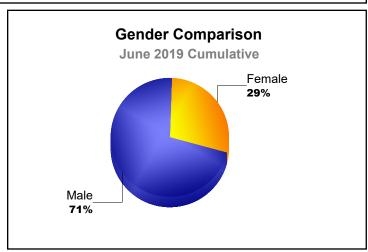
As of June 2019 Cumulative

Year	New Clubs	Dropped Clubs	Gain/ Loss Clubs	New Members	Charter Members	Reinstate Members	Transfer Members	Total Member Added	Total Members Dropped	Gain/ Loss Members
2014-2015	0	-3	-3	282	0	0	3	285	-138	147
2015-2016	0	0	0	200	0	3	0	203	-134	69
2016-2017	0	-2	-2	151	0	4	35	190	-227	-37
2017-2018	1	-6	-5	125	50	4	11	190	-228	-38
2018-2019	0	-3	-3	92	0	2	16	110	-182	-72
Average	0	-3	-3	170	10	3	13	196	-182	14









MBR0065 Page 1 of 1 10/23/2019 1:29:18PM